University of Tennessee - Martin

554 University St, Martin, TN

www.utm.edu/epp



Select a Page to View

Performance

This is a measure of an EPP's performance in the four scored domains on the Report Card: Candidate Profile, Employment, Provider Impact, and Candidate Assessment.

Overall Rating

Meets Expectations

What does this mean?

"Does Not Meet Expectations" means the provider received less than 40% of possible points. "Meets Expectations" means the provider received 40-74.9% of possible points. "Exceeds Expectations" means the provider received 75% or more of possible points.

Why is this important?
Overall Performance indicates how well a provider is doing in the State Board's key priority areas for preparing educators: recruiting strong, diverse candidates to teach in the areas of greatest need; preparing candidates for employment in Tennessee public schools; and preparing candidates to effectively support student learning.

Domains

The metrics in the Report Card are divided into five domains. Four domains are scored and one is unscored.

Candidate Profile

Does Not Meet Expectations

What does this mean?

The Candidate Profile domain evaluates the provider's ability to recruit a strong, diverse cohort of candidates and prepare them to teach in the content areas of greatest need.

Employment

Exceeds Expectations

What does this mean?

The Employment domain evaluates a provider's performance in preparing educators to begin and remain teaching in Tennessee public schools.

Provider Impact

Meets Expectations

What does this mean?

The Provider Impact domain reports on the effectiveness of a provider's cohort members in Tennessee public school . classrooms

Candidate Assessment

Does Not Meet Expectations

What does this mean?
The Candidate Assessment domain evaluates a provider's performance in preparing candidates to pass the pedagogical and content-area assessments required to obtain a Tennessee teaching license.

Satisfaction

This domain is unscored

What does this mean?

The Satisfaction domain reports how well cohort members feel that their preparation program prepared them for teaching.

Teacher Preparation

University of Tennessee - Martin

554 University St, Martin, TN

www.utm.edu/epp



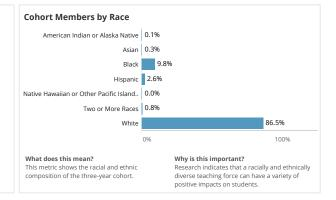
Select a Page to View

Candidate Profile

Candidate Profile

The Candidate Profile domain evaluates the provider's ability to recruit a strong, diverse cohort of candidates and prepare them to teach in the content areas of greatest need.

Performance Does Not Meet Expectations What does this mean? "Does Not Meet Expectations" means the provider received 150-74.9% of possible points. "Meets Expectations" means the provider received 50-74.9% of possible points. "Exceeds Expectations" means the provider received 75% or more of possible points.

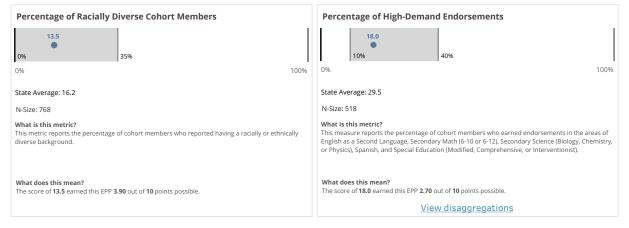


Metrics

This domain includes two scored metrics (No data is shown for metrics with an n-size smaller than 10.)



EPPs above the scored range receive the maximum points possible. EPPs within the scored range receive partial points. EPPs below the scored range receive zero points.



University of Tennessee - Martin

554 University St, Martin, TN

www.utm.edu/epp



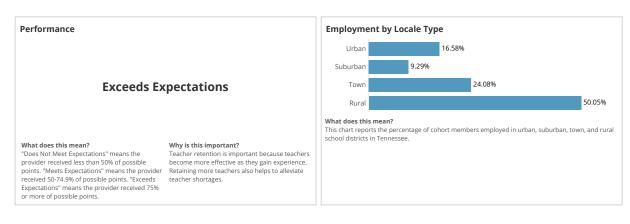
Select a Page to View

Employment

Employment

The Employment domain evaluates a provider's performance in preparing educators to begin and remain teaching in Tennessee public schools. Educators who are teaching in private schools or in another state are not captured in this domain.

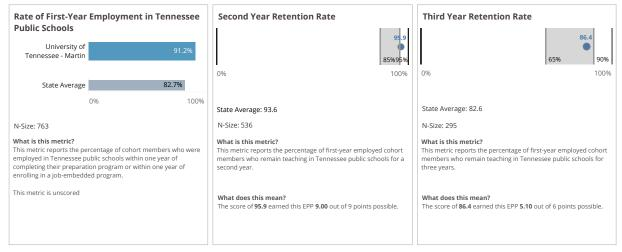
Leader Preparation



This domain includes two scored metrics and one unscored metric. (No data is shown for metrics with an n-size smaller than 10.)



EPPs above the scored range receive the maximum points possible. EPPs within the scored range receive partial points. EPPs below the scored range receive zero points.



University of Tennessee - Martin

554 University St, Martin, TN

www.utm.edu/epp



Select a Page to View

Provider Impact

Provider Impact

The Provider Impact domain reports the evaluation scores of a provider's cohort members who are teaching in Tennessee public schools. Teacher evaluation in Tennessee consists of multiple metrics, including classroom observations by trained evaluators and measures of teachers' impact on students' learning.

Leader Preparation


Performance **Meets Expectations** Why is this important? Teachers are the most important in-school factor What does this mean? "Does Not Meet Expectations" means the provider received less than 50% of possible contributing to students' success points. "Meets Expectations" means the provider received 50-74.9% of possible points. "Exceeds Expectations" means the provider received 75% or more of possible points.

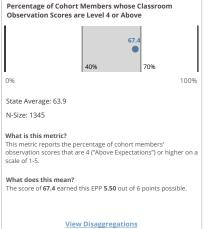
Metrics


This domain includes four scored metrics and two unscored metrics. (No data is shown for metrics with an n-size smaller than 10.)

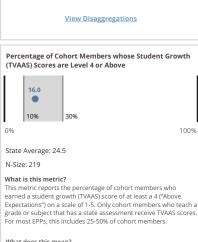


EPPs above the scored range receive the maximum points possible. EPPs within the scored range receive partial points. EPPs below the scored range receive zero points.

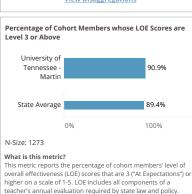




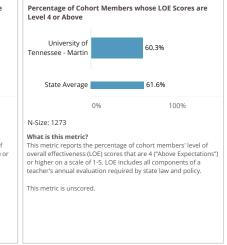




The score of 16 earned this EPP 3.00 out of 10 points possible. View Disaggregations



This metric is unscored.



Teacher Preparation

University of Tennessee - Martin

554 University St, Martin, TN

www.utm.edu/epp



Select a Page to View

Candidate Assessment

Candidate Assessment

The Candidate Assessment domain evaluates a provider's performance in preparing candidates to pass the pedagogical and content-area assessments required to obtain a Tennessee teaching license.

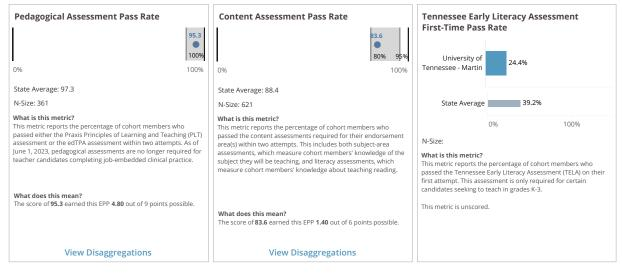


Metrics

This domain includes two scored metrics and one unscored metric. (No data is shown for metrics with an n-size smaller than 10.)



EPPs above the scored range receive the maximum points possible. EPPs within the scored range receive partial points. EPPs below the scored range receive zero points.



Teacher Preparation Leader Preparation State Report

University of Tennessee - Martin

554 University St, Martin, TN

www.utm.edu/epp



About

Select a Page to View

Satisfaction

Satisfaction

The Satisfaction domain reports how well cohort members feel that their preparation program prepared them for teaching. Data for this domain come from the annual <u>Tennessee Educator Survey.</u>

Metrics

This domain includes three unscored metrics. (No data is shown for metrics with an n-size smaller than 10.)

